# **Primary Human Liver Cells and Tissue**


Utilizing the highest standards for tissue recovery and handling, combined with refined cell isolation techniques and advanced post-thaw characterization, LifeNet Health provides cells and tissue of the highest quality and performance for scientific research. LifeNet Health's primary human liver cells and tissue samples are suitable for multiple drug discovery applications including target identification, validation, screening, toxicity, efficacy, metabolic stability, and assay development.

# The LifeNet Health Advantage

- Donor matched cells and tissue samples
- Comprehensive donor profiles include medical and social history
- Broad spectrum of healthy and diseased lots representing various stages of non-alcoholic fatty liver disease
- Access to technical expertise and guidance from our scientific team
- Certificate of Analysis, detailed protocols, and media formulation recommendations provided
- Pathologist assessment of each tissue trichrome and H&E images, fibrosis and NAS scores provided

# **Stellate Cells**

- Critical role in liver homeostasis and fibrosis
- Characterized by
  Immunocytochemistry



# Hepatocytes

- Carry out major liver
  functions
- Genotyping of phase I and II drug metabolism enzymes
- CYP450 enzyme profiling
  and induction response

# **Endothelial Cells**

- Regulate molecules entering the liver
- Cell marker expression determined by flow cytometry



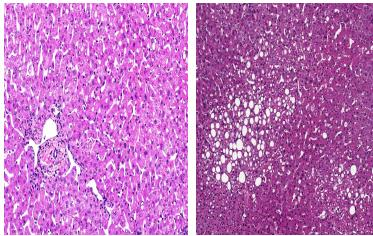
# Kupffer Cells

- Macrophages of the liver
- Cytokine response to Lipopolysaccharide (LPS) stimulation

# **Primary Human Liver Cells and Tissue**

### Healthy vs. Diseased Tissue

#### **H&E Images**

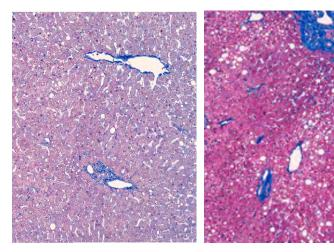


Healthy Liver

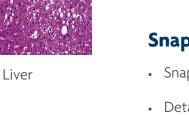
#### Fatty Liver

Fatty Liver

#### **Trichrome Images**



Healthy Liver



### Formalin-Fixed Paraffin Embedded

- Whole FFPE blocks
- Glass slides bearing FFPE sections
- Matched H&E and Trichrome images
- Pathologic diagnosis including inflammation and fibrosis scores
- Suitable for histology and immunohistochemistry

### **Snap Frozen Tissue**

- Snap frozen whole tissue
- Detailed donor history and pathology report
- Ideal for nucleic acid and protein isolation for genomic and proteomic analysis

# Hepatocyte Media Available

- Thawing, plating, and culture media specially optimized for hepatocytes
- Convenient volumes with pre-mixed supplements
- Extended 18-month shelf life

#### For more information: cells\_tissues@lifenethealth.org

LifeNet Health and the LifeNet Health logo are registered trademarks of LifeNet Health. ©2021 LifeNet Health, Virginia Beach, VA. All rights reserved. 68-40-366.01



#### 1-888-847-7831 (US & Canada)